

Press Release

J.D. Power and Associates Reports:

Electric Utilities Improve Customer Satisfaction with Residential Customers

<u>Utilities in the South Maintain Power Reliability Ratings, Despite Four Hurricanes</u>

WESTLAKE VILLAGE, Calif.: 21 July 2005 —Overall customer satisfaction improves among residential customers served by the nation's 78 largest electric utilities, according to the J.D. Power and Associates 2005 Electric Utility Residential Customer Satisfaction StudySM released today.

The Customer Satisfaction Index is now at 99 points—up from 98 points in 2004. The index's baseline of 100 was established in the 2002 study. Overall customer satisfaction is based on performance in five factors: power quality and reliability; company image; price and value; billing and payment; and customer service. Utilities are ranked in four geographical regions as well as in a segment for medium-sized utilities.

"Utilities have continued the dramatic improvement in their operational functions with improved ratings in power quality and reliability and customer service," said Alan Destribats, executive director of the utility practice at J.D. Power and Associates. "However, ratings for price and value fall this year as customer-reported electric spending continues to be on the upswing and many utilities file for rate increases for the first time in years."

Customers report spending more on electricity for the third consecutive year. Average monthly bills have increased from \$99 in 2002 to \$103 in 2003 to \$107 in 2004 to \$109 this year. The Midwestern region registers the lowest average monthly electric utility bill at \$95.

Although four hurricanes in August and September 2004 caused considerable increases in customer-reported power outages in the Southern Region, utilities were able to maintain the same ratings in the area of power quality and reliability as last year's study. The Eastern Region bounces back from the 2003 Northeast Blackout, improving 2 index points overall and 5 index points in power quality and reliability compared to 2004.

The study also finds that more customers now use the Internet to review and pay their utility bills. The percentage of households who visited their electric utility's Web site at least once in the last 12 months has increased from 13 percent in 2004 to 17 percent this year. The number of customers who typically pay their utility bills online has increased from 7 percent in 2004 to 11 percent this year.

Eastern Region

PPL Electric Utilities ranks highest in the Eastern Region for the fifth consecutive year and for the sixth time in seven years with an index score of 106. PPL receives particularly high ratings from customers in four of the five components: power quality and reliability; company image, price and value; and billing and payment. Also performing well in the region are Energy East, Baltimore Gas and Electric, Allegheny Power, and the Potomac Electric Power Company.

Midwestern Region

LG&E Energy ranks highest in the Midwestern Region with a score of 112. LG&E ranks highest for the sixth time in seven years. LG&E outperforms all other utilities in the region in four of the five components: power

quality and reliability; company image, price and value; and billing and payment. Also performing well in the region are MidAmerican, Cinergy, and Alliant Energy.

Southern Region

Duke Power improves seven points over 2004 to rank highest in overall customer satisfaction in the Southern Region with a score of 109. Duke performs particularly well in the region in price and value; billing and payment; and power quality and reliability. Also performing well are Oklahoma Gas and Electric, Southern Company, Progress Energy, and City Public Service of San Antonio.

Western Region

For the sixth time in seven years, Salt River Project ranks highest in the Western Region, with a score of 115. Salt River receives the highest ratings in the region in every component. Also performing well in the region are Arizona Public Service, Sacramento Municipal Utility District, PacifiCorp, and Portland General Electric.

Medium-Size Utilities (serving between 160,000 and 400,000 customers each)

Omaha Public Power District (OPPD) ranks highest in the Medium-Size Utilities segment for the fourth consecutive year. With an overall customer satisfaction index of 116, OPPD receives the highest index score in the study. Also performing well in this segment are Pedernales Electric Cooperative, Cleco Power, Colorado Springs Utilities, and Nashville Electric.

The study results are based on customer responses from more than 26,700 telephone interviews conducted from April 7, 2005 through June 5, 2005 among residential customers of the 78 largest electric utilities across the continental United States.

About J.D. Power and Associates

Headquartered in Westlake Village, Calif., J.D. Power and Associates is an ISO 9001-registered global marketing information services firm operating in key business sectors including market research, forecasting, consulting, training and customer satisfaction. The firm's quality and satisfaction measurements are based on responses from millions of consumers annually. J.D. Power and Associates is a business unit of The McGraw-Hill Companies.

About The McGraw-Hill Companies

Founded in 1888, The McGraw-Hill Companies is a global information services provider meeting worldwide needs in the financial services, education and business information markets through leading brands such as Standard & Poor's, BusinessWeek and McGraw-Hill Education. The Corporation has more than 280 offices in 37 countries. Sales in 2004 were \$5.3 billion. Additional information is available at http://www.mcgraw-hill.com.

J.D. Power and Associates Media Relations Contacts:

John Tews Michael Greywitt

Director, Media Relations

Troy MI 48098 Westlake Village, CA 91361
(248) 312-4119 (805) 418-8526
john.tews@jdpa.com michael.greywitt@jdpa.com

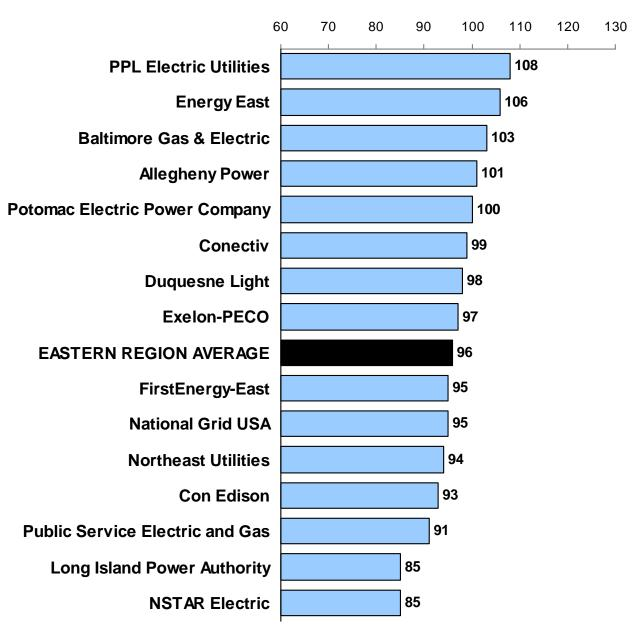
No advertising or other promotional use can be made of the information in this release without the express prior written consent of J.D. Power and Associates. www.jdpower.com

#

(Page 2 of 2)

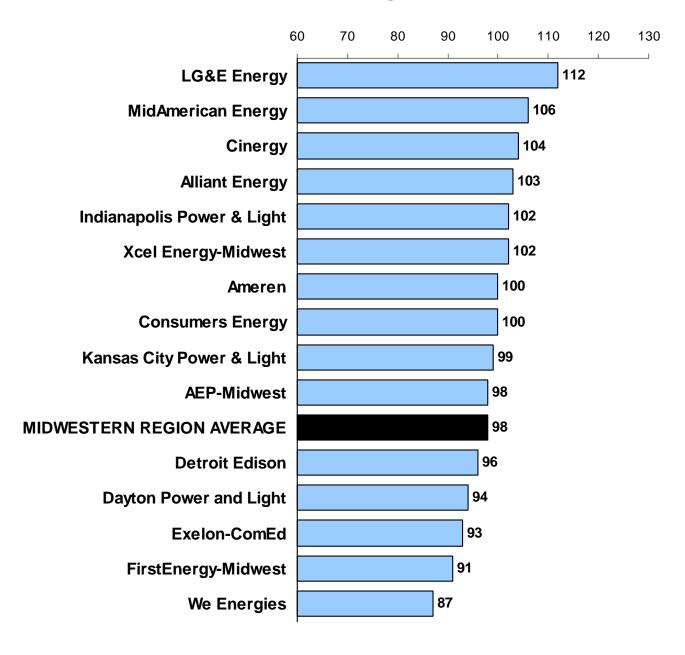
NOTE: Five charts follow.

Eastern Region



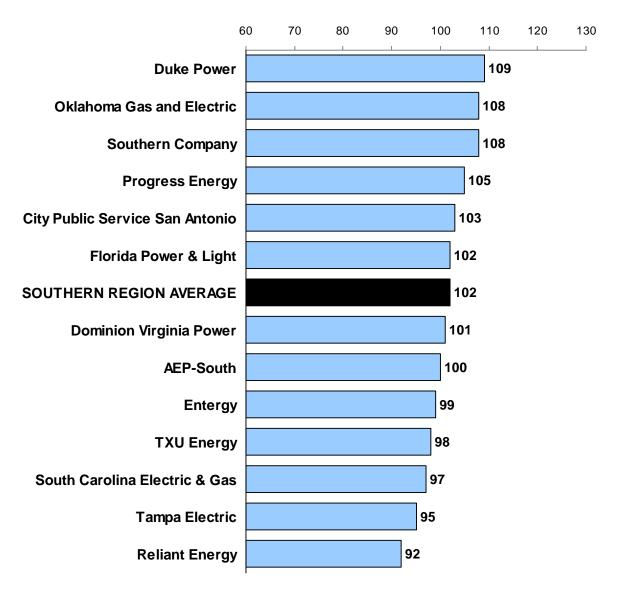
Source: J.D. Power and Associates 2005 Electric Utility Residential Customer Satisfaction StudySM

Midwestern Region



Source: J.D. Power and Associates 2005 Electric Utility Residential Customer Satisfaction StudySM

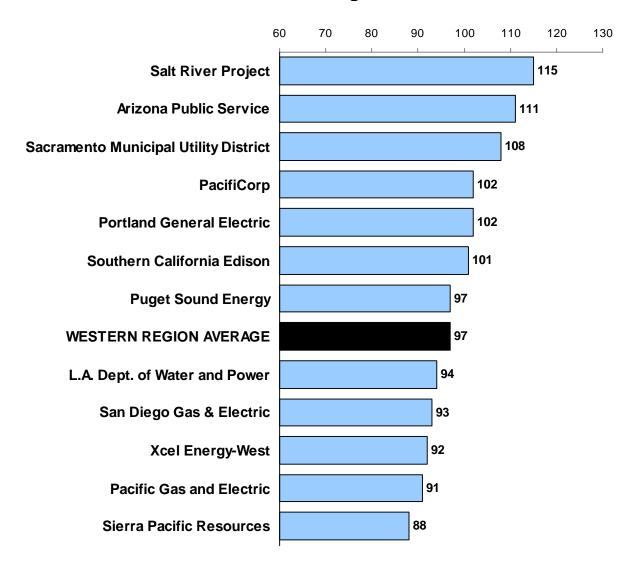
Southern Region



Source: J.D. Power and Associates 2005 Electric Utility Residential Customer Satisfaction StudySM

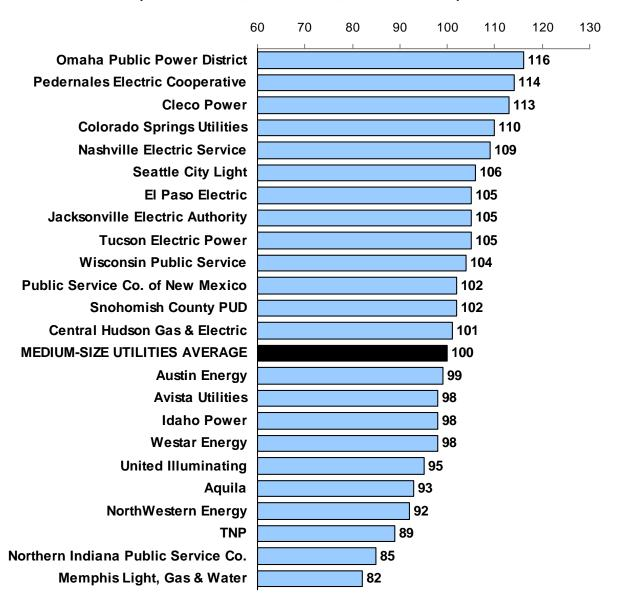
Charts and graphs extracted from this press release must be accompanied by a statement identifying J.D. Power and Associates as the publisher and the J.D. Power and Associates 2005 Electric Utility Residential Customer Satisfaction StudySM as the source. No advertising or other promotional use can be made of the information in this release or J.D. Power and Associates survey results without the express prior written consent of J.D. Power and Associates.

Western Region



Source: J.D. Power and Associates 2005 Electric Utility Residential Customer Satisfaction StudySM

Medium-Size Utilities (Between 160,000 and 400,000 Customers)



Source: J.D. Power and Associates 2005 Electric Utility Residential Customer Satisfaction StudySM

Charts and graphs extracted from this press release must be accompanied by a statement identifying J.D. Power and Associates as the publisher and the J.D. Power and Associates 2005 Electric Utility Residential Customer Satisfaction StudySM as the source. No advertising or other promotional use can be made of the information in this release or J.D. Power and Associates survey results without the express prior written consent of J.D. Power and Associates.